







AT LIQUID FORCE,

HAVING FUN IS WHAT WE LIVE FOR!

You can see it in every product we make from our boards and bindings to our wakesurfers and vests. Our ultimate goal is to maximize everybody's fun on the water. 2018 will be our 22nd year in business and we are even more stoked on wakeboarding now then we were the first time we ever stood sideways behind a boat!

On the board side, we have some Relentlessly Innovative fun stuff like the Butterstick and its new sibling, the Noodle which features an asym side-cut. These boards ride so effortlessly and differently than other boards that they will rekindle your love for wakeboarding! For behind the boat, the Timba delivers amazing pop with flex and soft landings that will definitely make you smile!


On the binding side it's all about our truly fantastic 4D bindings that deliver amazing board response, edge control, and comfort. These are getting so popular that we now have tons of new bindings that use 4D- The Trek, Riot, Form, Flex, Hook, Idol, Tao, and Vida all use our patented 4D system. If you haven't tried a 4D binding yet, make sure you do because it will totally enhance your riding experience!

At Liquid Force, we have been wakesurfing for a long time... since the early 2000's when we came up with our first line of surfers, the Skim Skates, and many years before when we were just using old surfboards behind the boat. We loved wakesurfing back then and still do because it is so fun! For 2018 we are busting out with our biggest and best line ever including the super popular Keens, our fun shaped Happy Pills, the high performance Pod, the all new Wildcat, and the new Sheila which has a unique look and feel! Fun translates across our entire range of products, including our vest line which includes the unbelievably comfortable Ghost and Enigma styles!

We know that 2018 will be the best year ever for standing sideways behind a boat, at a cable or on a winch, so get out there on some Liquid Force gear and have some fun! We truly believe the Fun is Unlimited!

Thank you for the support and see you on the water!

Tony Finn, Founder





TEAM
WORK
MAKES
THE
DREAM
WORK.

We're out behind the boat or hanging from the cable line riding by ourselves, in our own head, thinking of the next trick we want to try. When we're competing we're by ourselves... Sure, we are able to watch what our fellow competitors are doing and want to "one up" them, but when it comes down to it, it's up to us and only us to land that next trick. We don't have an offensive line to block for us, a tall center to get the rebound, or a long throw from right field to get the person out at home that allows us to grab the win.

Or do we?

Maybe wakeboarding is more of a team sport than we realize. Without the support of our team of friends at the lake we wouldn't push ourselves to progress and we wouldn't have as much fun! We cheer each other on when a new trick is landed and give each other support, confidence, and even coaching to land that new trick.

T EAM

With the construction of Area 52 a few years back, Liquid Force has become more of a tight team than ever. Constantly working together building the next obstacle, wall, rail, pole jam, etc...

Working hard, but playing hard... barbequing, hanging out, talking shop, and enjoying a few beverages. We are a team working and playing together, pushing each other and the sport to take it to places we never dreamt it could reach.

Look at the riding these days... Double flips, huge wall rides, massive drops, unthinkable tricks on a wakeskate, most of this came as a result of a team effort. We push each other, congratulate each other, and more than anything, we have FUN together.

TEAM

Team Work makes the Dream Work

WAKEBOARDS







ват тір

ROUND TIP

ROCKER


THREE STAGE — SHALLOW CURVE —



(antinuaus



DIRECTIONAL







MATERIALS

CORE

FaAM waaD TRIPLE (a R E CORE STRINGER







VECTOR

NET

ВІАх TRIAX GLASS GLASS







STRONG AND

BASE

NEXUS BASE









GRIND

BASE

TYPES








TERRAIN



ECLIPSE

















- LF Exclusive Flex Track
- Precision CNC Triple-Stringer Wood/PU Core
- Stepped Deck
- Single Concave Hull w/ Edge Channels through Middle and under Feet
- Concaved Beveled Rail
- Triax Glass Layup Aggressive Three Stage Rocker
- LF Exclusive GRIND Base
- LF Exclusive Liquid Rail
- Finless

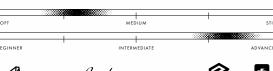




TAO









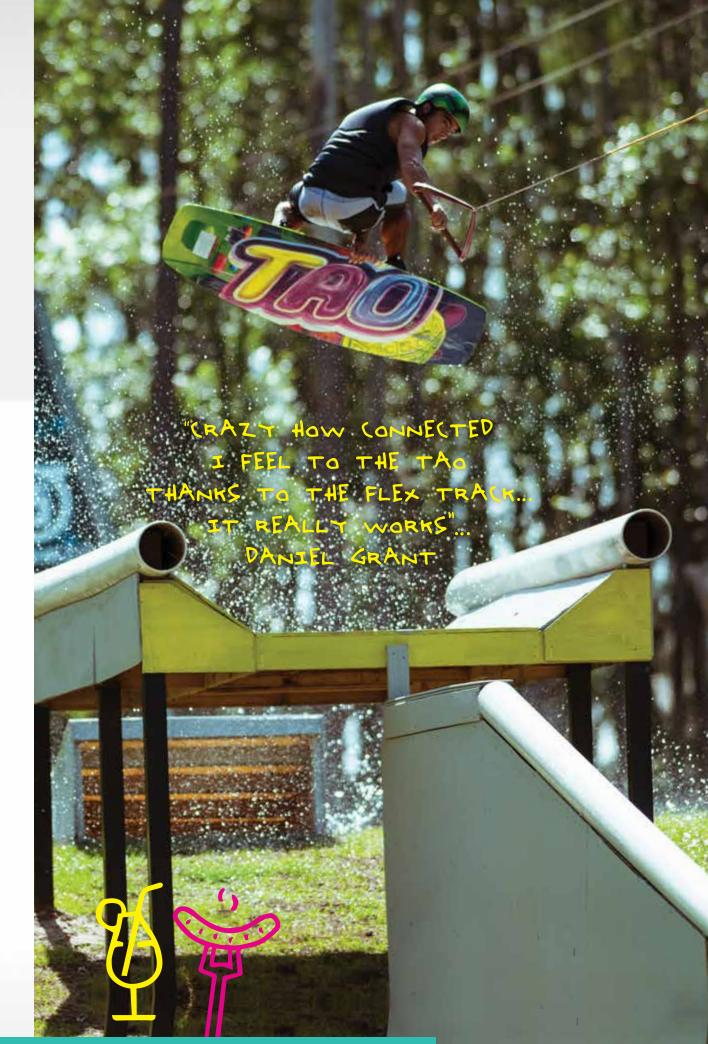








- LF Exclusive Flex Track
- Precision CNC Triple-Stringer Wood/PU Core
- Stepped Deck
- Single Concave Hull w/ Edge Channels through Middle and under Feet
- Concaved Beveled Rail
- Triax Glass Layup
- Aggressive Three Stage Rocker
- LF Exclusive GRIND Base
- LF Exclusive Liquid Rail
- Finless

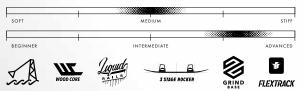


"BIG BOARDS ARE THE FUTURE!" -DANIEL GRANT

PEAK








- LF Exclusive Flex Track
- Hybrid Technology
- All-Wood CNC'd Core
- Center Concave with Edge and Tip Channels
- Concaved Beveled Rail
- Triax Glass Layup
- Aggressive, Three Stage Rocker
- LF Exclusive GRIND Base
- LF Exclusive Liquid Rail
- Finless







RAPH





- Precision CNC Wood/PU Core
- Single Concave Hull w/ Edge Channels
- Concaved Beveled Rail
- Triax Glass Layup
- Progressive, Three Stage Rocker
- LF Exclusive GRIND Base
- LF Exclusive Liquid Rail
- Finless












DELUXE






- Precision CNC Wood/PU Core
- Single Concave Hull w/ Edge and Tip LF Exclusive Liquid Rail
- Channels
- Triax Glass Layup
- Aggressive Three Stage Rocker
- LF Exclusive GRIND Base
- Finless



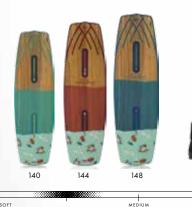


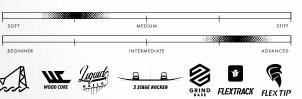




BUTTERSTICK







- LF Exclusive Flex Track
- Single Concave
- Flex Zone Tips
- Full Wood Profiled Core
- Radius Liquid Rail Sidewalls
 - Triax Glass Layup
 - Progressive, Three Stage Rocker
 - LF Exclusive Grind Base
- "I LOVE HOW FLAT THIS BOARD RIDES ON THE WATER AND HOW STRONG IT FEELS LANDING ON RAILS ... IT'S HANDS DOWN THE

BEST MOST UNIQUE BOARD I'VE EVER RIDDEN"

NOODLE







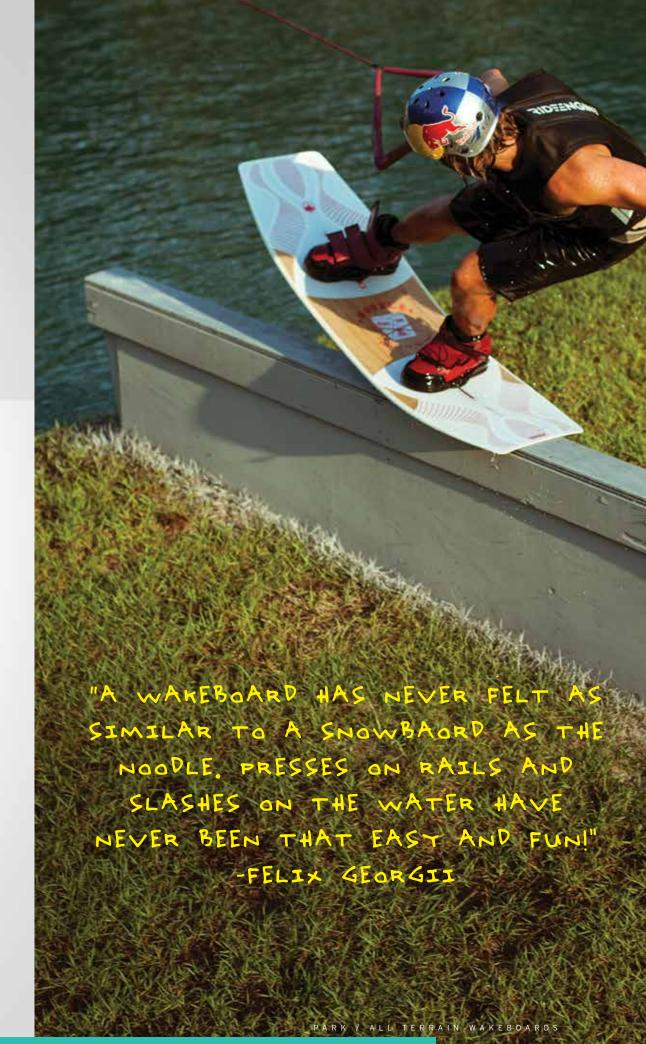








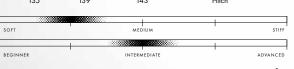
- LF Exclusive FlexTrack
- Flex Zone Tips
- Full Wood Profiled Core
- Single Concave Hull
- Biax Glass Layup
- Progressive, 3-Stage Rocker
- Beveled Liquid Rail Sidewall
- Exclusive Sintered Grind Base



FLX







- Full Wood Profiled Core Subtle Dual Concave with Edge
- Lightweight Biax Glass Layup
- Progressive 3-Stage Rocker
 - LF Slider Quad Fin Setup • LF Exclusive GRIND Base
 - LF Exclusive Liquid Rail
- - M6 Inserts
 - Full Wood CNC Profiled Core

 - Radius Liquid Rail Sidewalls
 - Subtle Double Concave w/ Quad Vee Tip Channels



VERSE





• Triax Glass Layup

- Continuous Rocker
- LF Exclusive Grind Base

- Finless

"THIS THING HAS SERIOUS POP!" -TOM FOOSHEE

OMEGA GRIND













- LF Exclusive GRIND Base Material
- PU Core
- Smooth Continuous Rocker
- Variable Edge Rail







- LF Exclusive Flex Track
- Full Wood CNC'd Profiled Core
- Vector Net Base
- Pro Glass Layup
- LF Slider Quad Fin Setup
- LF Exclusive GRIND Base
- LF Exclusive Liquid Rail
- Concaved Beveled Rail
- Blunted Square Tail
- Single Concave through Center • Triple Concave exiting tail
- Aggressive 3 Stage Rocker
- Flex Zone Tips



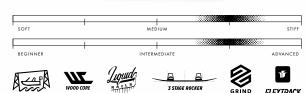




"IF YOU'RE RIDING THE PARK MOSTLY, BUT STILL GET OUT BEHIND THE BOAT, THEN MY VERSION OF THE DOSE IS THE ONE YOU WANT!" -SHANE BONIFAY

DOSE WATSON





- LF Exclusive Flex Track
- Full Wood CNC'd Profiled Core
- Vector Net Base
- Pro Glass Layup
- LF Slider Quad Fin Setup
- Small molded side fins
- LF Exclusive GRIND Base
- LF Exclusive Liquid Rail
- Edge Channels
- Concaved Beveled Rail
- D-I-S-C Hull through the Center • Triple Concave exiting tail
- Blunted Round Tail
- Aggressive 3 Stage Rocker
- Honeycomb Tip Inserts For Reduced Swing Weight





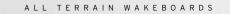
"IF YOURE A HARD-CORE BOAT RIDER BUT OCCASIONALLY GO RIDE AT THE CABLE PARK, THIS BOARD IS RIGHT FOR YOU!" -SHAWN WATSON











DOSE SHANE

TIMBA







- Full Wood CNC Core
- Radius Liquid Rail Sidewalls












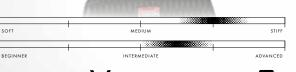






NEXT









- LF Exclusive Flex Track • Aggressive Three Stage Rocker
- Vector Net Top & Base
- Single to Double Venturi Hull



- Pro-Glass Combo Layup
- RX Quad Fin Setup







"IT'S LIKE PUTTING YOUR FASTER ... SO WHEN YOU'RE HITTING WAKE ITS LIKE WHAT A SCIENTIST CALLS THE VENTURI EFFECT. WATER SPEEDS UP THROUGH THE HULL OF THE BOARD AND OFF TO THE HEAVENS YOU GO." -BOB SOVEN



FLEXTRACK

REMEDY





- LF Exclusive Flex Track
- Aggressive Three Stage Rocker
- Triple Concave Inside Single Flows Into Venturi Quad Channels
- "Split-Tip" Shape
- Thin Profile Low Volume Rails
- Pro-Glass Combo Layup
- Bladed Rx Quad Fin Setup















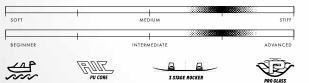


FLEXTRACK

RDX







- Aggressive, Three Stage Rocker
- D-I-S-C Hull through Center Into Slight V
- Low Volume Rails
- Beveled Edge • Vee Tip Channel
- Pro-Glass Combo Layup • Deep Molded In Quad Fins
















WATSON (LASSIC

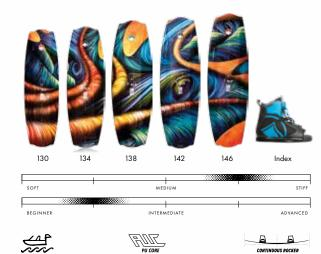




- Progressive, 3-Stage Rocker • Quad Vented Channels at Tips
- Crisp Molded in Fins
- Spiral "V" With double Concave Mid-Section

TRIP





- Lifted Variable Edge Rail • Winged Rail Shape • Removable Center Fin
 - Double Concave V-Tail
 - Molded In, Warped Long Base Side Fins
- Removable Center Fin
- Continuous Rocker
- D-I-S-C Hull through the Center
- Variable Edge Rail

MAGNUM







- Variable Edge Rail
- Single to Double Concave
- Removable Tri-Fin Setup
- FUN Unlimited
- Tri-Fin Tail w/ Tip Fin at Nose









BOAT WAKEBOARDS


BOAT WAKEBOARDS

METRIC











- LF Exclusive Flex Track
- Precision CNC Wood/PU Core
- Single Concave Hull w/ Edge Channels
- Concaved Beveled Rail
- Triax Glass Layup
- Progressive, Three Stage Rocker
- LF Exclusive GRIND Base • LF Exclusive Liquid Rail
- Finless



"I HAVE SO MU(H CONTROL AND I'M AS COMFORTABLE AS I (AN BE ON A BOARD WHILE HITTING PARK FEATURES." -MEAGAN ETHELL

VAMP










- Full Wood Profiled Core
- Subtle Dual Concave with Edge Channels
- Lightweight Biax Glass Layup



- LF Slider Quad Fin Setup
- LF Exclusive GRIND Base
- LF Exclusive Liquid Rail




"AWESOME BOARD FOR ANY SKILL LEVEL, SOFT LANDINGS, HAS FLEX AND IS A GREAT ALL ROUND BOARD." -ANGELIKA SCHRIBER





ME







• LF Exclusive Flex Track

• Double Concave Spiral "V"

• QVC - Quad Vented Tip Channels

• Three Stage Rocker

- Lifted Variable Edge Rail • Crisp Molded In Fins
- Removable Center Fin





RESPONSIVE,

CONSISTENT POP, AND THOSE SOFT LANDINGS IS WHAT MAKES THE ME SUCH AN

AWESOME BOARD!"... -MEAGAN ETHELL

"THE ME FEELS SO NATURAL ON THE WATER.

EXTREMELY

MELISSA





- LF Exclusive Flex Track D-I-S-C Hull Through Center
- LF Slider Quad Fin Setup
- Triax Glass Layup Beveled Rail
- CNC Milled Wood/PU Core
- Grind Base
- Continuous Rocker
- Liquid Rails














- Winged Rail Shape
- Double Concave V-Tail
- Molded In, Canted Long Base Side Fins
- Removable Center Fin
 - Hybrid Rocker
 - D-I-S-C Hull through the Center
 - Variable Edge Rail

ANGEL








- D-I-S-C Hull through the Center
- Modern Bat Tail
- Molded-in Warped Long Based
- Side Fins • Removable Center Fin
- Variable Edge Rail

RANT














- All Wood Profiled Core
- Hybrid Rocker on 118 and 125
- 3 Stage Rocker on 131
- Subtle Concave with Edge and Tip Channels

DREAM










- D-I-S-C Hull Through Center Into Slight Vee
- Low Volume Rails With Concaved Beveled Edge (Softest Edge On 115,

Progressively Sharper From 120 To 125)

- Vee Tip Channel
- Deep Molded-In Quad Fins (Fins Progressively Grow And Get Sharper From 115 To 125)
- LF Exclusive GRIND Base Material (Available Only On DREAM GRIND 125)

FURY







- 3-Stage Rocker
- D-I-S-C Hull Through Center Into Slight Vee • Low Volume Rails With Concaved Beveled Edge
- (Softest Edge On 115, Progressively Sharper From 120 To 125)
- Vee Tip Channel
- Deep Molded-In Quad Fins (Fins Progressively Grow And Get Sharper From 115 To 125)
- LF Exclusive GRIND Base Material (Available Only On FURY GRIND 125)



WOMENS BOAT WAKEBOARDS



NNOVATION

FORCE GEAR GUIDE

HIBINDING TECH









TPU BACK STAY FLEXIBILITY



IPX CHASSIS: THE INDUSTRY LEADING 6 IN. SPREAD CHASSIS



2018

Your comfort is our top priority! To get you on the water fast, our liners are designed for comfort and are ready to ride out of the box. All of our liners are pre-molded by skilled technicians in our factory, so you don't have to. All Liquid Force liners feature molded rebound foam J-bars for heel hold and integrated foot beds that will not slip out.



COMFORT LINER

Our integrated liner features our softest foam: a great fit for everyone on the boat. This liner provides maximum comfort with just enough support for high-level riders that want a soft flexible binding.

CONTROL LINER

This high-end liner is stable and supportive putting you in complete control. The 2018 models are built with thicker padding for a firmer feel with more rebound energy. The control liner also has a 3D molded Impact EVA bottom featuring 2.5 degrees of cant, toe lift, a deep heel cup and a supportive arch underneath your foot.


REFLEX LINER

The Reflex features a tongue design that wraps your ankle for a better fit and more supportive flex. The Reflex liner tongue has tapered edges reducing material overlap inside the binding. This feature reduces bulk and eliminates air gaps for a snug, full contact fit. The notched top cuff improves your range of motion and has a better fit for larger calf muscles. The Reflex also has a 3D molded Impact EVA bottom featuring 2.5 degrees of cant, toe lift, a deep heel cup, and a supportive arch underneath your foot.

REFLEX WALK LINER

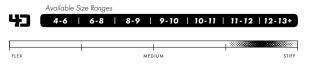
Our standard Reflex Liner with the addition of a removable and durable Trek Liner Bottom featuring articulated grooves... for comfortable walking and solid traction on all types of terrrain.

BINDING GENERAL TECH









- 4D Chassis Flex Track System
- Honeycomb Flex floor
- Removable Reflex Walk-Out Liner with Trek Outsole
- 45 degree angle attachment points
- Built in TPU Shoe Horn
- Adjustable Length Upper Velcro strap
- Medium-Wide Fit







TREK LINER

OUTSOLE

Our standard Reflex Liner with the addition of a removable and durable Trek Liner Bottom featuring articulated grooves... for comfortable walking and solid traction on all types of terrain.

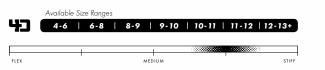




40 RIOT







- 4D Chassis Flex Track System • 3D Molded Uni-body Side Panels
- Reflex Liner Dual Laces
- Honeycomb Flex floor

- 45 degree angle attachment points
- Articulating Cuff Medium-Wide Fit

40 FORM







- 4D Chassis Flex Track System
- Honeycomb Flex floor
- 45 degree angle attachment points
- Molded Quarter Panels
- Rear Flex Zones
- Reflex Liner • Dual Laces
- Articulating Cuff









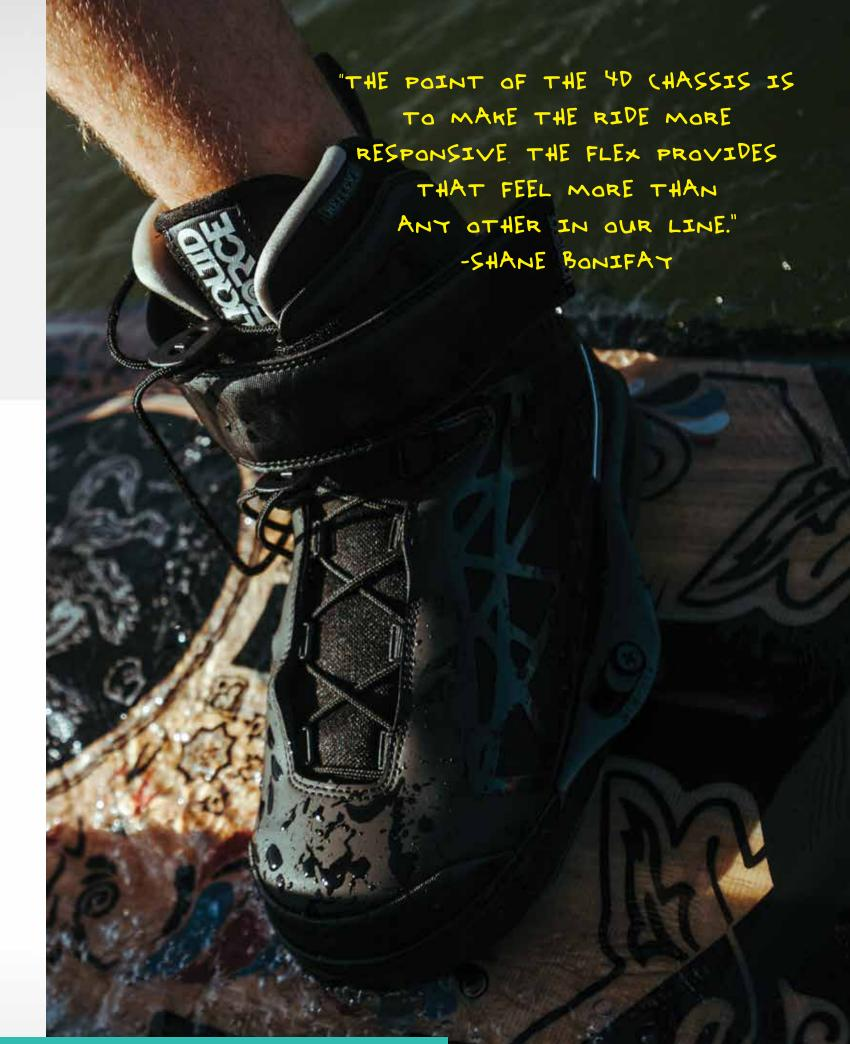
40 FLEX








- 4D Chassis Flex Track System
- Honeycomb Flex floor
- 45 degree angle attachment points
- Welded upper with quarter
- Adjustable Length Upper Velcro strap
- 3-in-1 closure design
- Dual Laces
- Reflex Liner
- Medium Wide Fit



40 IDOL









- 4D Chassis Flex Track System
- Honeycomb Flex floor
- Removable Reflex Walk-Out Liner with Trek Outsole
- 45 degree angle attachment points
- Built in TPU Shoe Horn
- Adjustable Length Upper Velcro



(Available Size R				10.10.
TJ (8-9	9-10	10-11	11-12	12-13+
					0000
FLEX			MEDIUM		STII
• 4D Cho	assis Flex Trac	k System	• Lowe	er Lace Zone	
	comb Flex floo	or	• Upp	er Lace Zone	
 Honey 					





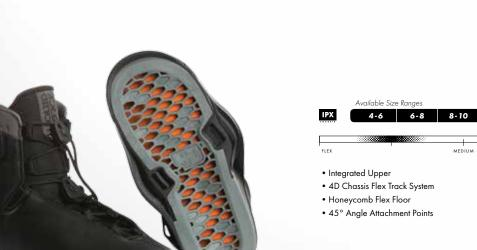




• Reflex Liner

(LASSI(











- IPX Chassis 6 inch Mount
- Impact EVA Chassis Bottom
- Impact EVA Liner Bottom
- Control Liner
- Zonal Lace System
- Cuff Stretch Zone
- Medium Wide Fit























• Comfort Liner

• Wide Fit

• Dual Lace System

• Cuff Stretch Zone

417(4











RANT





Comfort Liner

Wide Fit

Dual Lace System

• Cuff Stretch Zone

Available Size Ranges

• Integrated Upper

• EVA Foot-Bed

• IPX Chassis 6 inch mount

• Impact EVA Chassis Bottom



		-			
vailable Size	Ranges				

• Control Liner

• Zonal Lace System

• Cuff Stretch Zone

vailable Size Ranges

- N66 Chassis 6 inch mount
- Impact EVA Chassis Bottom
- EVA Foot-Bed
- Comfort Liner
- Dual Lace System • Cuff Stretch Zone





- N66 Chassis 6 inch mount
- Impact EVA Chassis Bottom
- EVA Foot-Bed
- Comfort Liner
- Single Lace System Cuff Stretch Zone

• Kids Medium - Wide Fit

N 6 6 BINDINGS

N66

• N66 Chassis 6 inch mount

• Impact EVA Chassis Bottom

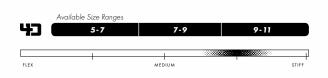
• EVA Foot-Bed

N 6 6 BINDINGS

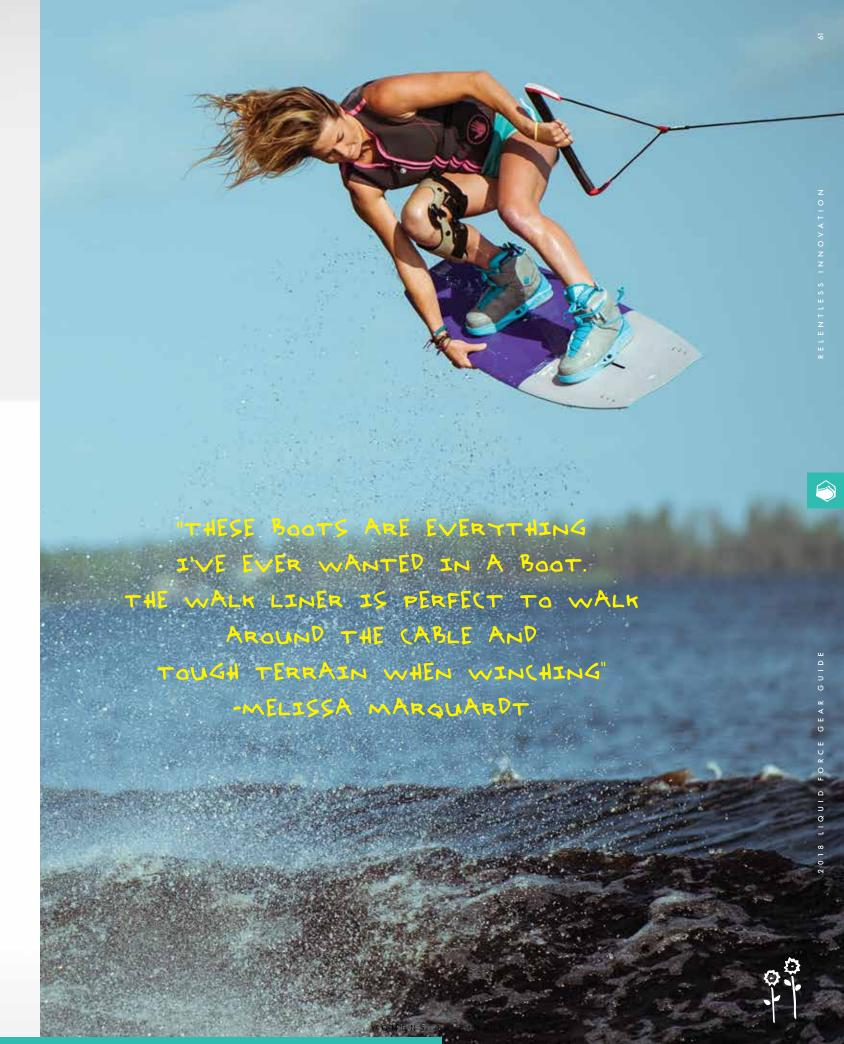
40 TREK WMN







- 4D Chassis System
- Honeycomb FlexFloor
- 45 Degree Angle Attachment Points
- Women's Slim Fit
- Removable Trek Walk Liner
- Built in TPU Shoe Horn
- Adjustable Length Upper Velcro
 Strap

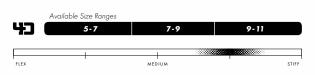




40 VIDA







- 4D Chassis System
- Honeycomb FlexFloor
- 45 Degree Angle Attachment Points
- Comfort Liner
- Cuff Stretch Zone
- Integrated Upper
- EVA foot-bed
- Dual Lace System
- Wide Fit

PLUSH





	vailable Size Ranges			
N66	4-7		7-10	
		1	1	
		1	ı	
FLEX		MEDIUM		STIE

- N66 Chassis
- EVA Foot-Bed
- Dual Lace System
- Medium-Wide Fit
- Impact EVA Chassis Bottom
- Control Liner
- Cuff Stretch Zone

DREAM





N66		12T-5Y	

F1000000000000000000000000000000000000	1		

• N66 Chassis

• Medium-Wide Fit

- Impact EVA Chassis Bottom • EVA Foot-Bed
- Single Lace System
- Comfort Liner
- Cuff Stretch Zone







SURFFRS

SURFERS

WAKESURF TECH

SURF SHAPES GIVE YOU MORE DRIVE AND SURF FEEL.

A LOOSE AND SKATE FEEL.

SURF STYLE


SQUARE

SQUASH

DIAMOND THUMBTAIL

ROUNDED







FINS



MATERIALS

EPS FOAM (a R E







INNEGRA WEAVE





(ARBON



CARBON





waaD

PaD

- CNC EPS Foam Core With Stringer
- Single To Double Concave Vee
- Square Grooved Multi-Zoned Eva Front And Rear Pads

DART







- Carbon Tape Down Spine
- Single Concave Hull • Deck Pad w/ Molded Kickstop And Archbar
- Five Fin Option Comes w/ 2 Large Side Fins, 2 Stubbie 2.0s, And 1 Center Fin

EL GUAPO





- Adjustable Center 6.5" Longboard Style Single Fin
- Single To Double Concave Hull







• Quad Fin Set-Up- 2 Honeycomb

& 2 Stubbie 2.0 Rear Fins

Carbon Side Fins

KEEN




- Carbon Fusion Deck
- Precision Milled EPS Foam Core With Stringer
- Triple Fin Box Options w/3 Small Skim Fins
- Clean, Single Concave Hull
- w/Crisp Rails From Nose to Tail
- Square Grooved Eva Traction Pads
- Carbon Innegra Reinforced Deck • Single Concave To Slight Double Concave Hull

Board Control

- Sharp Rails • Concave Deck Surface For More
- Single Center Skim Fin

SUPER TRAMP








- EPS Foam Core With Stringer
- Square Grooved Eva Pads With Kick-Stop And Arch-Bar







WILDCAT





- Carbon Innegra Reinforced Deck
- Single Concave Hull
- Sharp Rails
- Single Dual Tab Center Skim Fin
- EPS Foam Core With Skim Stringer
- Square Grooved Eva Pads With
- Kick-Stop And Arch Bar
- Concave Deck Surface For More **Board Control**

• EPS Foam Core With Surf Stringer

• Unique Side-Cut Planshape

- Kick-Stop And Arch Bar

SHEILA







































HAPPY PILL






- Lightweight CNC'd EPS Core Outer Shell
- Lightweight Eps Core
- Short, Stubby Squaretail Shape
- Quad Fin Set-Up
- Front And Rear Eva Grooved Traction With Arch Bars & Kick Stops
- Single to Double Concave Hull

PRIMO





- Single to Double Concave Hull
- CNC'd EPS Foam Core
- Three Fin Set-Up
- Full sized Grooved EVA Front &
- Rear Deck Pad
- Single Concave w/ Quad Tail Channels

SWAMI







- Compression Molded Design
- Rounded Diamond Nose And Tail Shape
- Single Concave Into Slotted Channel Through Tail
- Full Rail Shape With Sharp Edge Through The Tail
- Shallow Twin Fin Setup
- Grooved Eva Deck Pads

GROMI







- Compression Molded PU Core Design
- Rounded Diamond Tip Shape
- Beveled Rail Edge Nose Through Mid-Section
- Single Concave Hull
- 3 Versatile Fin Options
- Large Grooved Eva Deck Pads

ROCKET







BEGINNER INTERMEDIATE ADVANCE

- Winged Swallow Tail
- Compression Molded Design
- Single-To-Double Concave Hull
- Interchangeable 2+1 Fin Set-Up
- Larger Eva Deck Pad With Full Coverage



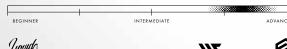


SURFERS









- Progressive 3 Stage Rocker Single Concave Belly
- Hybrid Construction
- Liquid Rails
- LF Exclusive Sintered Grind Base
- Full Paulownia Wood Core Variable Rail Edge
- Symmetrical Design
- 1.125 Obscura Fin Grip Tape Deck





REFLEX









- Progressive 3 Stage Rocker
- Single Concave Belly
- 9-Ply Wood Construction • Beveled Rail Design
- EVA 3D Concave Deck Traction
- Symmetrical Design
- 1.0 Skate Fin
















- Progressive 3 Stage Rocker
- Single concave
- 9-Ply Wood Construction • Beveled Rail design
- EVA deck traction
- Symmetrical design
- 1.0 Skate Fin



SKATES





WATSON PRO



- Pro End Cap
- Padded Lash Guards
- Ultra Suede Grip Wrap
- 30Mm Grip Diameter: Round • T6-6061 Aluminum Bar: No Flex, No
- Bend, And Super Lightweight
- Adjustable / Removable Wrap "T" Handle: Adjustable For Perfect Launch Position
- Pro "Y" Connect: No Splice, A Secure Connection To Reduces Tangles With
- Flight Line: Single Loop 100% Dyneema™ Individually Coated And Weaved No Stretch Fiber
- 80 Feet Total Lenath 60'- 10'- 5'+ 5' Handle

NEXT



- Soft Eva Grip
- Pro End Cap
- Padded Lash Guards-Teardrop Grip
- T6-6061 Aluminum Bar: No Flex, No Bend, And Super Lightweight
- Adjustable / Removable Wrap "T" Handle
- Pro "Y" Connect: No Splice, A Secure Connection To Reduces Tangles With Molded Logo
- Vision Line: Pu Coated 100% Dyneema™ No Stretch Fiber Main Line
- 80 Feet Total Lenath 60'- 10'- 5'+ 5' Handle

PLUSH



(OMP

- Team End Cap: Eliminates Handle Roll
- Ergo Corner Contour
- Ultra-Suede Grip
- 30Mm Grip Diameter: Round With Eva Paddina
- T6-6061 Aluminum Bar: No Flex, No Bend, And Super Lightweight
- Team "Y" Connect: Secure Splice Lead Line Connector For Reduces Tangles
- Vision Line: Pu Coated 100% Dyneema™ No Stretch Fiber Main Line
- 70 Feet Total Lenath 50'- 10'- 5'+ 5' Handle

TEAM



VISION WAKE LINE

- New Rubber Foam Grip
- Team End Cap: Eliminates Handle Roll
- Ergo Corner Contour
- Teardrop Grip: Ergonomically Precision Cut Eva Teardrop Design

4Mm Dyneema™ Woven Fibers With A

Uv Protectant Pu Casina

• Less Abrasive To Touch

- T6-6061 Aluminum Bar: No Flex, No Bend, And Super Lightweight
- Team "Y" Connect: Secure Splice Lead Line Connector For Reduces Tangles
- H-Braid Line: Polypropylene High
- Abrasion Woven Jacket Over 100% Dyneema™ No Stretch And No Recoil Core
- 70 Feet Total Length 50'- 10'- 5'+ 5' Handle

• Reduced Tangle

• 75 Feet Total Lenath

• Sections: 60'- 10'- 5'

HARLEY ULTRA GEL PRO



• Pro "Y" Connect: No Splice, A Secure

• Vision Line: Pu Coated 100% Dynee-

ma™ No Stretch Fiber Main Line

Molded Logo

• 75 Feet Total Length

50'- 10'- 5'- 5'+ 5' Handle

Connection To Reduces Tangles With

- Pro End Cap: Durable Injection Molded Nylon With No-Splice Connection
- Padded Lash Guards: Molded Pads Prevent Handle Lash
- 30Mm Grip Diameter Ergonomic Oval Design
- Ultra Suede Wrap W/Impact Gel Inserts Along The Forefinger Position For Comfort And Less Fatigue
- T6-6061 Aluminum Bar: No Flex, No Bend, And Super Lightweight
- Pro "Y" Connect: No Splice, A Secure Connection To Reduces Tangles With Molded Logo
- Vision Line: Pu Coated 100% Dyneema™ No Stretch Fiber Main Line
- 75 Feet Total Length 50'- 10'- 5'- 5'+ 5' Handle

- ly Contoured Inner Design
- T6-6061 Aluminum Bar: No Flex, No
- Main Line-No Stretch Fiber

- Comp Polymer End Caps: Ergonomical-
- Eva Grip: Round, Textured Precision
- Bend, And Super Lightweight

• Dyneema™ 100% High Performance

• 65 Feet Total Length 50'-10'-5'+ 5' Handle

DYNEEMA WAKE LINE



- 4Mm DyneemaTM Woven Fibers
- 65' Total Line Length
- Mainline Sections: 50'- 10'- 5'

H-BRAID WAKE LINE



- 100% Dyneema™ Core: No Stretch And No Recoil
- Polypropylene Jacket: Digitally Weaved Fibers To Protect The Dyneema™ Core From Abrasion
- 75 Feet Total Length
- Sections: 50'-10'-5'-5'-5'

SHANE PRO



- Pro End Cap: Durable Injection Molded Nylon With No-Splice Connection
- Padded Lash Guards: Molded Pads Prevent Handle Lash
- Ultra Suede Grip Wrap
- 25Mm Grip Diameter: Round
- T6-6061 Aluminum Bar No Flex, No Bend, And Super Lightweight

AREA 52



- Polymer End Caps: Dipped cap from bar to leader for hidden line attachment and snag free operation
- Boxcar Grip: Ergonomically four sided molded EVA w/soft Ultra Suede wrap • T6-6061 Aluminum Bar: No flex, no

bend, and super lightweight

- H-Braid Line: Polypropylene high abrasion woven jacket over 100% Dyneema™ no stretch and no recoil core
- Available as handle only • 75 feet total lenath 50'- 10'- 5'- 5'+ 5' handle



ULTRA SUEDE WHITE



- 9" Round Ultra Suede Wrapped Grip With Integrated Safety Floats
- 10" Ribbed Medium Diameter Foam Main Line Grips
- Easy Length Adjustment Sections On

Boat End

- 24' Braided Pe Line 3 Sections
- 5/8" Durable Pe Fiber Line Resists Fading
- 9" Round Ultra Suede Wrapped Grip
 With Integrated Safety Floats
- 10" Ribbed Medium Diameter Foam Main Line Grips
- Easy Length Adjustment Sections On Boat End
- 24' Braided Pe Line 3 Sections
- 5/8" Durable Pe Fiber Line Resists Fading

SURF DLX (AMO

ULTRA SUEDE BROWN



SURF DLX ORANGE

- 9" Round EVA grip with integrated safety floats
- 10" ultra plush modeled foam main line grips
- Easy length adjustment sections on boat end
- 24' Braided PE Line 3 Sections
- 5/8" durable PE fiber line resists fading



- 9" Round EVA grip with integrated safety floats
- 10" ultra plush modeled foam main line grips
- Easy length adjustment sections on boat end
- 24' Braided PE Line 3 Sections
- 5/8" durable PE fiber line resists fading

SUEDE GRIP SURF



- 9" Round Machined Round Eva Grip Wrapped In Ultra Suede
- 10" Large Diameter Ribbed Soft Foam Main Line Grips
- Easy Length Adjustment Sections On Boat End
- 24" Foot Braided Pe Line 3 Sections
- 5/8' Durable Pe Fiber Line Resists Fading
- Foam Floats On Handle And Line

PRO SURF



- 11" Round Ultra Suede Grip With Gel Impact Foam Padding In The Fore Finger Area
- Easy Length Adjustment Sections On Boat End
- 24 Foot Braided Pe Line 3 Sections
- 5/8" Durable Pe Fiber Line Resists Fading
- Single Main Line Foam Float

COILED SURF



- 9" Round Brushed Eva Grip
- Coiled Spiral-Braided Rope Section For Easy Board Positioning
- Easy Length Adjustment Sections On Boat End
- 24 Foot Braided Pe Line 3 Sections
- 5/8" Durable Pe Fiber Line Resists Fadina
- Foam Floats On Handle And Line

FLOATING SURF



- 8.5" Teardrop Shaped Machined & Brushed Eva Grip
- Foam Core For Increased Visibility, Less Snags And Tangles
- Easy Length Adjustment Sections On Boat End
- 24" Foot Braided Pe Line 3 Sections
- 5/8' Durable Pe Fiber Line Resists
- Foam Floats On Handle

KNOTTED SURF



- 8.5" Teardrop Shaped Machined & Brushed Eva Grip
- Easy Length Adjustment Sections On Boat End
- 24" Foot Braided Pe Line 3 Sections
 5/8' Durable Pe Fiber Line Resists
- Fading
- Foam Floats On Handle And Line





ROPES & HANDLES





GHOST COMP









	XXLG
32-36см 36-40см 40-44см 44-48см	48-52см

- Stitch-Less Flex Panel Architecture... Liquid Force Exclusive
- Bio-Spline 3D Curve... Liquid Force Exclusive
- 4Xs Stretch Foam... Liquid Force Exclusive
- V-Flex Shoulder Pattern... Liquid Force Easy Access Front Zipper
- Flex-Span Neoprene Fits Like A Second Skin
- Chill Stopper Lined Chest Panels And Stretch-Light Lining
- Advanced 44-Panel Flex-Architecture
- Tapered Waist And Wide Arm Openings

ENIGMA COMP







Sizes SM	MD	LG	XLG
32-360	м 36-40см	40-44см	44-48см

- Stitch-Less Flex Panel Architecture... Liquid Force Exclusive
- Bio-Spline 3D Curve... Liquid Force Exclusive
- 100% Chill Stopper Lining
- Flex-Span Neoprene Fits Like A Second Skin
- Tapered Waist And Wide Arm Openings

WATSON COMP









Sizes SM	MD	LG	XLG
32-36см	36-40см	40-44см	44-48см

- 4XS Stretch Foam... Liquid Force Exclusive
- V-Flex Shoulder pattern... Liquid Force Exclusive
- Air-Prene fabric with awesome ventilation technology
- Advanced 12 segment/15 panel Flex-Architecture design
- Fully tapered waist and wide shoulders to fit snuggly without restriction





FLEX COMP









Sizes XS	SM	MD	LG	XLG	XXLG
28-32см	32-36см	36-40 см	40-44см	44-48 см	48-52см

- Flex-Span Neoprene Fits Like A Second Skin
- Advanced 38-Panel Flex-Architecture Design
- PVX Is Our Best Lightweight, Soft, Stretchable And Flexible High Impact Flotation Foam
- Minimal Taper And Maximum Stretch The Flex Can Zip Up Tight Without Restrictions
- Reversible: If The Mood Strikes You. Flip Out This Vest For A New Look!

Z-(ARDIGAN COMP









- 4Xs Stretch Foam... Liquid Force Exclusive
- Power-Flex Neo: Supportive And Fits Like A Second Skin
- Advanced 16-Panel Flex-Architecture Design
- Tapered Waist And Wide Arm Openings
- Reversible: If The Mood Strikes You, Flip Out This Vest For A New Look!

WATSON (GA





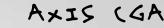






iizes	SM	MD	LG	XLG
	32-36см	36-40см	40-44см	44-48см

- V-Flex Shoulder Pattern... Liquid Force Exclusive
- Power-Flex Neo And Speed Skin Neo Combine For Fast Drying Supportive Fit
- Advanced 17-Panel Flex-Architecture Design With V-Flex Shoulder
- Hidden Belts With Lower V-Back Design
- Slightly Tapered Waist And Wide Shoulders













izes	SM	MD	LG	XLG	XXLG
	32-36см	36-40 см	40-44см	44-48см	48-52см

- Power-Flex Neo And Speed Skin Provide Extra Support For Powerful
- 15-Panel Design With Unique Back Panel Flex Zones
- Oversized Arm Opening For Superior Mobility
- Smooth Side Panels For Comfortable Riding
- Clean Back With Hidden Belts To Allow Handle Passes
- Minimal Waist Taper For An Accommodating Fit















Sizes SM	MD	LG	XLG	XXLG
32-36см	36-40см	40-44см	44-48см	48-52см

- Flex-Span Fabric Makes The Rush
- 13-Panel Design With Shoulder Flex Panels Front And Back
- Oversized Arm Opening For Superior Mobility
- Minimal Waist Taper For An Accommodating Fit

HINGE









Sizes SM	MD	LG	XLG	XXLG	XXXLG
32-36см	36-40 см	40-44см	44-48см	48-52см	52-56 см

- Flex-Span Fabric Makes The Hinge Lightweight
- 7-Panel Design With Shoulder Flex Panels Front And Back
- Clean Back With Hidden Belts To Allow Handle Passes
- Minimal Waist Taper For An Accommodating Fit

(PT SCALLYWAG









- Coast Guard Approved High Visibility
- Marked Captain, Firstmate, Deckhand And Scallywag
- Let You Know Who's In Command Of The Party
- For Use In All Types Of Water Activities
- Adjustable Belts Stay Securely
- Open-Sided Styling For Adjustability
- Large Armholes For Freedom
- Of Movement
- Uscg Type lii Pfd

BOATER SAFETY





- Coast Guard Approved For Your Safety Required Equipment For Boating.
- Contains 4 Adult Universal Sized Type II Uscg Approved Life Jackets
- Keeps Your Vests In One Place And Provides Convenient Storage
- Convenient Strap For Carrying Ease
- Minimum 15.5 lbs Of Buoyancy



MENS VESTS VESTS

LIQUID FORCE GEAR GUIDE

GHOST W COMP









zes	xs	SM	MD	LG
	28-32см	32-36см	36-40см	40-44см

- Stitch-less Flex Panel Architecture...
 Liquid Force Exclusive
- Bio-Spline 3D Curve... Liquid Force Exclusive
- 4XS Stretch Foam... Liquid Force Exclusive
 Flex-Span Neoprene Fits like a second skin
- Chill Stopper lined chest panels and Stretch-Light Lining
- Advanced 44-panel Flex-Architecture design
- Tapered waist and wide arm openings
- Easy access Front Zipper

HAPPY HOUR COMP











20.22	Sizes XS	SM	MD	LG
28-32CM 32-30CM 30-40CM 40-44CM	28-32см	32-36см	36-40см	40-44см

- Flex-Span Neoprene And Speed Skin Panels Fit Like A Second Skin
- 15-Panel Design Stays Flat And In Place
- Chill Stopper Lined Chest Panels And Stretch-Light Lining
- Pvx Is Our Best Lightweight, Soft,
 Stretchable And Flexible High Impact
 Flotation Foam
- Tapered, Thin Panel Design Will Flatter Your Figure And Provide Impact Protection

Z-(ARDIGAN WM COMP









LACK

Sizes	SM	MD	LG	XL	
	32-36см	36-40см	40-44см	44-48см	1

- 4Xs Stretch Foam... Liquid Force Exclusive
- Power-Flex Neo: Supportive And Fits Like A Second Skin
- Chill Stopper Lined Chest Panels And Stretch-Light Lining
- Advanced 16-Panel Flex-Architecture Design
- Fits Like A Second Skin The Z-Cardigan Has A Tapered Waist And Wide Arm Openings



WOMENS VEST

WOMENS VEST

DIVA (GA









Sizes	xs	SM	MD	LG
	28-32см	32-36 см	36-40 см	40-44см

- Flex-Span Panels Keep The Diva Light And Let You Move Freely
- 13-Panel Design With Side Flex Panels
- Slightly Tapered Waist And Wide Shoulders

HEARTBREAKER (GA









es	XS	SM	MD	LG
	28-32см	32-36см	36-40см	40-44см

- Flex-Span panels keep the Heartbreaker light and let you move freely
- 10-panel design with side flex panels
- Flexible back design that includes 3 flex-panels and hidden belts
- Slight taper at waist and wide shoulders

HINGE JUNIOR (GA





Sizes	CHILD	YOUTH	TEEN
	20-25"/30-50LBS	24-29"/50-90LBS	28-32"/90+LBS

- Designed For Growing The Teens And Tweens
- Lightweight Flex-Span Fabric
- Comfortable, Soft, Fast Dry Lining
- 12-Panel Design With Shoulder Flex Panels Front And Back
- Clean Back With Tangle Free Hidden Belts
- Accommodating Fit

FURY (GA



- Designed For Fast Growing Infants And Toddlers
- Lightweight Flex-Span Fabric
- Comfortable, Soft, Fast Dry Lining
- 9-Panel Flex Design For Comfort • Flex Tech Streachable Back Panel
- Clean Back With Tangle Free Hidden Belts

20-25"/30-50LBS 24-29"/50-90LBS

• 3Rd Buckle And Grab Handle For Extra Security

DREAM (GA



Sizes	INFANT	CHILD	YOUTH
	0-30 _{LBS}	20-25"/30-50LBS	24-29"/50-90LBS

- Designed For Fast Growing Infants And Toddlers
- Lightweight Flex-Span Fabric
- · Comfortable, Soft, Fast Dry Lining
- 9-Panel Flex Design For Comfort • Flex Tech Streachable Back Panel
- Clean Back With Tangle Free Hidden Belts
- 3Rd Buckle And Grab Handle For Extra Security



WOMENS VESTS KIDS VEST

HINGE (LASSIC (GA









Sizes SM	MD	LG	XLG	XXLG	XXXLG
32-36см	36-40см	40-44см	44-48 см	48-52см	52-56 см

- Flex-Span Fabric Makes The Classic Hinge Lightweight
- Comfortable, Soft, Fast Dry Lining
- 5-Panel Design With Front Flex Panels
- Comfortable, Soft, Fast Dry Lining Accommodating Fit
- Great For All Water Sports Activities

HINGE (LASSIC (GA









Sizes SM	MD	LG	XLG	XXLG	XXXLG
32-36см	36-40см	40-44см	44-48см	48-52см	52-56см

- Flex-Span Fabric Makes The Classic Hinge Lightweight
- Comfortable, Soft, Fast Dry Lining
- 5-Panel Design With Front Flex Panels
- Comfortable, Soft, Fast Dry Lining
- Accommodating Fit
- Great For All Water Sports Activities

W HINGE (LASSIC (GA







Sizes	xs	SM	MD	LG
	28-32см	32-36см	36-40см	40-44см

- Flex-Span Fabric Makes The Classic Hinge Lightweight
- Comfortable, Soft, Fast Dry Lining
- 5-Panel Design With Front Flex Panels
- Comfortable, Soft, Fast Dry Lining
- Accommodating Fit
- Great For All Water Sports Activities

NEMESIS / STAR (GA





zes	INFANT	CHILD	YOUTH
	0.2000	20. 25" /20. 50,00	24 20" /50 00.00

- Designed for fast growing infants and toddlers
- Lightweight Flex-Span fabric
- Comfortable, soft, fast dry lining
- 3-panel flex design for comfort
- 3rd Buckle and Grab handle for extra security





MENS VESTS VESTS



GEAR GUIDE

NICO









Sizes			
SM	MD	LG	ΧL

- New Better Fitting High-Density Abs Shell
- Ce Certified En 1385 Water Sports Standard
- Updated Dual-Density Foam Liner For Impact Protection
- Sweat Saver Terry Cloth Liner... The Most Comfortable And Best Fitting Liner Available • Removable Ear Flaps





WHITE



• Sweat Saver Terry Cloth Liner... The Most Comfortable And Best Fitting Liner Available

• Snaps For Optional Ear Flaps (Sold





FLASH















KIDS WIPEOUT



- Express Yourself With Five Colored Erasable Markers Included
- High-Density Abs Outer Shell
- Dual-Density Closed Cell Foam Liner Does Not Absorb Water
- Pro-Dri Plus Lining Wicks Away Moisture And Provides A Comfort Fit
- Yes Mom, It Meets Or Exceeds The Ce En 1385 Water Sports Standard
- Snaps For Optional Ear Flaps (Sold Separately)



New Better Fitting High-Density

• Updated Dual-Density Foam Liner

• Ce Certified En 1385 Water

Abs Shell

Sports Standard

For Impact Protection



HELMETS

Black Out CW Only

Liquid Force has a wide selection of bags for 2018 to protect all of your gear! From wakeboards to wake surfers to wake skates, we have a bag tailor made to fit your needs... This year we are introducing a new collection of DLX surf bags designed to provide your surfer with the ultimate protection. Featuring scratch free fleece linings, double foam padding, rail safe zippers and plastic armor plated bottom protection, your board will now be traveling in style. Don't let an over-worked and under-paid baggage handler trash your board – Travel safely with Liquid Force!







WHEELED GOLF BAG XL 170 CM



WHEELED BOARD BAG









EDGE PROTECTOR LARGE / SMALL





MESH WET MAG

SURF / SKIM BAGS

MAGIC (ARPET 6'x18' FLOAT

Ultimate, unsinkable platform for you and all your friends!

- Up to a 6+ friends
- Super Strong 30mm 3 layer PE foam sheet
- 2 Plastic arommets for secure tethering
- Two webbing straps with buckles for storage
- One year limited warranty



MAGIC LOUNGE XXL 7'x15'

Bigger parties require more space! More Friends! More Fun

- · Perfect for chilling out or
- playing around Comfortable fabric cover
- Unique flexible air cell design
- Durable 24 gauge Polymer air cell
- Inflates fast!
- Includes connection zippers
- for more lounging space Packs down small for storage and transport
- · Webbing straps for roll up storage and tethering
- Zipper for easy drainage



MAGIC LOUNGE FOR TWO 6'x8'

Chill out in a new level of comfort and style!

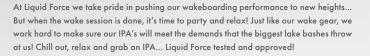
- · Perfect for chilling out
- Comfortable fabric cover
- Built in pillows
- Durable 20 gauge Polymer air cell
- Inflates fast!
- transport
- Zipper for easy drainage
- · Liquid Force tested and approved!

· Packs down small for storage and · Straps for rolling up and tethering

80" PARTY ISLAND -FLOAT

Plenty of space for a 2-person party or for simply relaxing!

- Liquid Force Approved Inflatable Party Accessory
- · Built for drifting on lakes and rivers it's perfect for your floating party
- 80" tube with high frequency welded heavy duty Polymer
- 2 Built in cup holders for your
- party beverages
- Built in heavy duty grab handles
- · High flow air valve for quick inflation and deflation
- · One year limited warranty
- Repair Kit included



MAGIC CARPET 4' FLOAT

Our foam party platform that offers fun for the entire crew!

- Up to a 4+ friends
- Super Strong 30мм 3 layer PE foam sheet
- 1 Plastic arommet for secure tethering
- Two webbing straps with buckle for roll up storage
- One year limited warranty

MAGIC LOUNGE XL 7'×10'

A totally new party platform so you can invite all of your friends!

- · Perfect for chilling out or playing around
- Comfortable fabric cover • Unique flexible air cell design
- Durable 20 gauge Polymer air cell
- Inflates fast!
- Includes connection zippers for more lounging space
- Packs down small for storage and transport
- Webbing straps for roll up storage and tethering
- Zipper for easy drainage

MAGIC RAFT 7'x15'

Bigger parties require more space! More Friends! More Fun

- · Perfect for chilling out or playing around
- Space for up to 8 friends
- Double welded to ensure an airtight seal
- Made from puncture-resistant SUMO Skin fabric • Durable 1000D polyester fabric
- laminated to lightweight Polymer skin · Two Boston valves Inflates and deflatesfast!
- · Packs down small for storage and transport
- 4 Steel rings for tethering Not Towable



170" PARTY ISLAND -FLOAT

Space for all your friends, this is your Private Island for partyina!

- · Built for drifting on lakes and rivers it's perfect for your floating party or for relaxing · High frequency welded heavy duty Polymer
- 4 built in cup holders for your
- party beverages
- Built in heavy duty grab handles High flow air valve for quick inflation
- and deflation • One year limited warranty
- Repair Kit included



PARTY TUB 100"

Party on the water or on land! Room for 4 or 6 or more!

- Durable 20 gauge Polymer air cell
- Room for 4 to 6 party people
- 4 cup holders
- 4 air cells and drain
- · Tether connection for hassle free drifting
- Liquid Force tested and approved!



PARTY (HAIR -FLOAT

Built for relaxing in style on land or sea!

- · High frequency welded heavy duty Polymer
- Built in cup holder for your party beverages
- · Comfortable high back with plush seat bottom
- High flow air valve for quick inflation and deflation
- · One year limited warranty
- Repair Kit included



DRIFTER PARTY FLOAT 2

Seats for two with on board beverage cooler!

- · Built for drifting on lakes and rivers it is perfect for your floating party
- 53" × 106" tube with high frequency welded heavy duty Polymer
- 2 Built in cup holders for your party beverages · Comfortable back rests with
- High flow air valve for quick inflation and deflation
- One year limited warranty

separate air valve

Repair Kit included



DRIFTER PARTY FLOAT /

Built for drifting on lakes and rivers... Perfect for your floating party!


- 53" Round tube with high frequency welded heavy duty Polymer
- Built in cup holder for your party beveraaes
- · Built in heavy duty grab handles
- · Comfortable back rests with separate air valve
- High flow air valve for quick inflation and deflation
- One year limited warranty
- Repair Kit included



FLOATING PARTY COOLER

LF Approved IPA... don't leave your beverages behind!

- Built for drifting on lakes and rivers it's perfect for your floating party
- · Attachment point so your beverages do not float away... tie up to our other IPA's. • 24" tube with high frequency welded
- heavy duty Polymer • Removable insulated cooler with
- zipper top and carrying strap • 5 Built in cup holders for your
- party beverages • 1 accessory pocket for snacks
- One year limited warranty
- Repair Kit included



- Accessory • 56" round tube with high frequency
- welded heavy duty Polymer · Air valve for quick inflation and
- One year limited warranty
- Repair Kit included

deflation



PARTY FLOAT RED

Float hands-free with friends while enjoying a cool drink in this comfortable, saddle float!

- Fun float for the lake or pool • Nylon cover for durability
- Web straps make the BRO float easy to carry



Built for drifting with your party!

- Liquid Force Approved Inflatable Party




35" FUN FLOAT

Liquid Force Approved Inflatable Party Accessory!

- · Built for drifting on lakes and rivers it is perfect for your floating party
- 35" round tube with high frequency welded heavy duty Polymer
- · Air valve for quick inflation and deflation
- · One year limited warranty
- Repair Kit included





BALLAST

For 2018, SUMO is back with our innovative Max Flow System. Together, the updated SUMO Max Flow Pump and SUMO Max Ballast Bags make SUMO the fastest filling ballast system in the industry! Equipping your boat with the system equals less time filling and more time riding your massive wake! All of ouSUMO Sacs are easy to use, durable and convenient. They are designed to work as a plug 'n play option with your factory ballast system or on deck with our SUMO pumps. We offer an extensive selection of ballast to fit any boat or budget.

SUMO MAX FLOW LINKTM VALVE

Our new SUMO MAX FLOW valve is a new $1\frac{1}{2}$ IN. diameter high flow version of the Sumo LINKTM system. The SUMO Max Flow valve provides the same hassle free watertight connection to your Sumo Pump but with massive 50% LARGER intake. The Sumo Max system is 100% compatible with the classic Sumo and Big Bag ballast systems.

SUMO SKIN FABRIC

SUMO Sacs are made with our own flexible and puncture-resistant fabric, "SUMO Skin." It has a durable 1000D polyester core that is heat laminated to lightweight Polymer skins with a bonding agent. This sandwich construction is 150% stronger in tearing tests and 37% higher in tensile strength than our competitors, making it the most durable ballast bag available.





Huge variety of bags to fit every boat! Plug 'n play in stealth!





BALLASTS

SUMO MAX FLOW LINKT VALVE

Our new Sumo Max Flow Valve is a new 1.5" diameter high flow valve.

The Sumo Max System us 100% compatible with the classic Sumo and

Big Bag Ballast systems.



DUAL WELDED SEAMS

Every Sumo Sac is double welded to ensure a watertight seal. Our tough Sumo Skin is overlapped and hot air welded then a second welding operation applies an inch wide sealing tape to the inside of every seam.

Suma SACS

Huge variety of bags to fit every boat!
Plug 'n play!



SUMO MAX FLOW PUMP

Fully submersable pump fills 200 pounds in only 60 seconds!



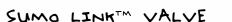
SUPER SUMO PUMP

Fully submersable pump fills 120 pounds in only 60 seconds!



SUPER SUMO PUMP

Fully submersable pump fills 100 pounds in only 60 seconds!



Our Unique Link System provideds a hassle
free connection to your Sumo pump, keeping your boat dry on
the inside.

I' NPT VALVES

Our NEW easy turning cap with a perfect water tight seal that is pressure tested up to 6 PSI. Our 1" NPT ports allow built in ballast systems to fill, as well as drain and vent quickly for hassle free operation.

BIG BAGS

Big value... Low price & Sumo Compatable!



85

BALLASTS

in ballast systems to fill, as well as drain and vent quickly for

hassle free operation.



ш K

FORCE GEAR GUIDE

(IPHER HAPPIES

Your Classic Everyday Performance Boardshort!

- Light Blue • 20" Length
- 87% Polyester 13% Spandex Blend Fabric
- Non-Stretch Micropoly Waistand
- Integrated Drawcord Waistband
- Cinch System Closure
- Modern Side Scallop











- 20" Length
- 87% Polyester 13% Spandex Blend Fabric

(IPHER HAPPIES

- Non-Stretch Micropoly Waistand
- Integrated Drawcord Waistband
- Cinch System Closure
- Modern Side Scallop









(IPHER HAZE

Look Your Best In The New Haze Boardshort!

- Black
- 20" Length
- 87% Polyester 13% Spandex Blend Fabric
- Non-Stretch Micropoly Waistand
- Integrated Drawcord Waistband
- Cinch System Closure
- Modern Side Scallop









SOLACE MOKU

Your Prime Boardshort For Your Tropical Get Away!

- Maroon/Black
- 19" Length
- 87% Polyester 13% Spandex Blend Fabric
- Non-Stretch Micropoly Waistand
- Integrated Drawcord Waistband
- Cinch System Closure
- Modern Side Scallop

FLEX:
+WAT STREICH
MATERIAL CINCH# System





SOLACE TRENCHES

A Classic Boardshort For Your Daily Rotation!

- Charcoal
- 19" Length
- 87% Polyester 13% Spandex Blend Fabric
- Non-Stretch Micropoly Waistand
- Integrated Drawcord Waistband
- Cinch System Closure
- Modern Side Scallop











- Olive Drab
- 19" Length
- 87% Polyester 13% Spandex Blend Fabric
- Non-Stretch Micropoly Waistand
- Integrated Drawcord Waistband
- Cinch System Closure
- Modern Side Scallop











BOARDSHORTS

SOLACE OASIS

A Nostalgic Boardshort For Your Daily Grind!

- Salmon
- 19" Length
- 51% Cotton 43% Polyester 6% Spandex Blend Fabric
- Non-Stretch Micropoly Waistand

SOLACE PATTIES A Classic Boardshort For Your Daily Rotation!

• 87% Polyester 13% Spandex Blend Fabric Non-Stretch Micropoly Waistand Integrated Drawcord Waistband Cinch System Closure Retro Curved Side Scallop

• Chameleon Effect Shows Art When Wet

- Integrated Drawcord Waistband
- Cinch System Closure



 Green • 19" Length














A Classic Boardshort For Your Daily Rotation!

- Black
- 19" Length
- 87% Polyester 13% Spandex Blend Fabric
- Non-Stretch Micropoly Waistand
- Integrated Drawcord Waistband
- Cinch System Closure Retro Curved Side Scallop
- Carry Over





BOARDSHORTS



BOAT TEE

• Black - 100% Cotton Semi-Slim Fit White - 100% Cotton Semi-Slim Fit



(HRONI(TEE

• Heather Stone - 52% Cotton, 48% Polyester Semi-Slim Fit Heather Slate - 52% Cotton, 48% Polyester Semi-Slim Fit



(ROSSHAIR TEE

• Rust - 100% Cotton Semi-Slim Fit



GRIP TEE

• White -100% Cotton Semi-Slim Fit Raw Neck



GRIP TEE

• Deep Heather - 52% Cotton, 48% Polyester



(ROSSHAIR TEE

Black - 100% Cotton Semi-Slim Fit

JIB TEE

• White -100% Cotton Semi-Slim Fit



MAGNUM TEE

Black - 100% Cotton Semi-Slim Fit



MINARET TEE

• White -100% Cotton Semi-Slim Fit • HTR Olive - 50% Cotton 50% Polyester Semi-Slim Fit



NAMEBOX TEE

 Navy - 100% Cotton Semi-Slim Fit
 Heather Grey- 50% Cotton 50% Polyester Semi-Slim Fit



NAMEBOX TEE

• Deep Heather- 52% Cotton, 48% Polyester



SCRIBBLE TEE

• White - 100% Cotton Semi-Slim Fit



SCRIBBLE TEE

• Dark Grey Heather - 52% Cotton, 48% Polyester



STANDARD TEE

 Navy - 100% Cotton Semi-Slim Fit Heather Grey - 50% Cotton 50% Polyester Semi-Slim Fit



BUMPS TEE

• Black - 100% Cotton Semi-Slim Fit




BUMPS TEE

• White - 100% Cotton Semi-Slim Fit



• Heather Grey - 50% Cotton, 50% Polyester Semi-Slim Fit



• Black - 100% Cotton Semi-Slim Fit

• White - 100% Cotton Semi-Slim Fit









WOMENS (ROSSHAIR POCKET TEE

• Dark Grey Heather & Heather Stone - 65% Polyester, 35% Viscose, 30 Single 3.7oz



WOMENS FLEX SLOU(HY TANK

• Black Min Wash, Mauve - 65% Polyester, 35% Viscose, 30 Single 3.7oz



WOMENS HEX SCOOP MUSCLE TANK

• Heather Stone, Mil Green - 65% Polyester, 35% Viscose, 30 Single 3.7oz



LIGHT TO THE PARTY OF THE PARTY



TRADITION

Straw Lifeguard Hat
 Leather Patch

BOREGGO

Navy - Sublimated Foam Trucker Snapback

COVE

• Navy - Wool 5-Panel



AZTEK KIDS TEE

• Teal - 50% Polyester, 25% Cotton, 25% Rayon



WOLF TEE

• Charcole Black - 50% Polyester, 25% Cotton, 25% Rayon



SUSHI KIDS TEE

• White - 100% Cotton Semi-Slim Fit



FLORA

Black - Cotton Trucker with Floral Bill
 Leather Patch with Snapback



PREMIERE

Yellow - Full Cotton Snapback
 Green - Full Cotton Snapback
 Embroidered Patch



Black - Snapback Trucker Twill Cap
 Patch Art



3D DROP CHANGER

Grey - Hooded French Terry Changer
 Embroidered Artwork



I (ON (HANGER

Black - Hooded French Terry Changer
 Embroidered Artwork



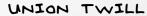
AVALON

- Straw Lifeguard Hat
 Cotton Underside
- Woven Label at Front



UNION TRUCKER

 Heather Grey - Snapback Cap Patch Art, Meach Trucker Back



Navy- Snapback Twill Cap
 Patch Art



DROP TWILL

• Heather Grey - Snapback Twill Cap • Patch Art







(ROSSHAIR ZIP

Charcole Heather - Lightweight Jersey Zip Hoody
 100% Cotton, 4.5oz



HEX ZIP

Heather Slate - Unisex Sponge Fleece Zip Hoody
 60% Cotton, 40% Polyester, 6.5oz



NAME BOX (REW

• Navy - Unisex Sponge Fleece Drop Shoulder Sweatshirt
• 60% Cotton, 40% Polyester, 6.5oz



RELENTLESS HOODY

Army Heather - Midweight Hooded Pullover Sweatshirt
 100% Cotton, 8.5oz



RELENTLESS HOODY

• Black- Midweight Hooded Pullover Sweatshirt
• 100% Cotton, 8.5oz



SLASH (REW

• Unisex Sponge Fleece Raglan Sweatshirt Triblend 50% Polyester, 37.5% Cotton, 12.5 Rayon, 8.2oz



PATHWAY JACKET NAVY

Navy - Snapback Trucker Twill Cap
 Patch Art





PATHWAY JACKET BLACK

Black - Snapback Trucker Twill Cap
 Patch Art







DOMESTIC SALES TEAM:

Tyler Mosely - Venture Provisions - MI, IN, OH, KY // MacVicar Sports (Jim / Neill) - WA, OR, AK, ID, MT, WY

Justin Kiefer - TX, LA, OK, AR, KS, MO // Chris Patterson - CA, UT, N. NV // Joey Losson / Matt Long - FL, GA, VA, SC, NC, AL, MS, TN

 ${\it Greg Miller / Eric Gerner - LI, \, NJ, \, NY, \, RI, \, MA, \, VT, \, NH, \, ME, \, PA \, // \, Chris \, Bank - MN, \, WI, \, IL, \, SD, \, ND, \, NE, \, IA, \, NH, \, ME, \, PA \, // \, Chris \, Bank - MN, \, WI, \, IL, \, SD, \, ND, \, NE, \, IA, \, NH, \, ME, \, PA \, // \, Chris \, Bank - MN, \, WI, \, IL, \, SD, \, ND, \, NE, \, IA, \, NH, \, ME, \, PA \, // \, Chris \, Bank - MN, \, WI, \, IL, \, SD, \, ND, \, NE, \, IA, \, NH, \, ME, \, PA \, // \, Chris \, Bank - MN, \, WI, \, IL, \, SD, \, ND, \, NE, \, IA, \, NH, \, ME, \, PA \, // \, Chris \, Bank - MN, \, WI, \, IL, \, SD, \, ND, \, NE, \, IA, \, NH, \, ME, \, PA \, // \, Chris \, Bank - MN, \, WI, \, IL, \, SD, \, ND, \, NE, \, IA, \, NH, \, ME, \, PA \, // \, Chris \, Bank - MN, \, WI, \, IL, \, SD, \, ND, \, NE, \, IA, \, NH, \, ME, \, PA \, // \, Chris \, Bank - MN, \, WI, \, IL, \, SD, \, ND, \, NE, \, IA, \, NH, \, ME, \, PA \, // \, Chris \, Bank - MN, \, WI, \, IA, \, NH, \, ME, \, PA \, // \, Chris \, Bank - MN, \, WI, \, IA, \, NH, \, ME, \, PA \, // \, Chris \, Bank - MN, \, WI, \, IA, \, NH, \, ME, \, PA \, // \, Chris \, Bank - MN, \, WI, \, IA, \, NH, \, ME, \, PA \, // \, Chris \, Bank - MN, \, WI, \, IA, \, NH, \, ME, \, PA \, // \, Chris \, Bank - MN, \, WI, \, IA, \, NH, \, ME, \, PA \, // \, Chris \, Bank - MN, \, WI, \, IA, \, NH, \, ME, \, PA \, // \, Chris \, Bank - MN, \, WI, \, IA, \, NH, \, ME, \, PA \, // \, Chris \, Bank - MN, \, WI, \, IA, \, NH, \, ME, \, PA \, // \, Chris \, Bank - MN, \, WI, \, IA, \, NH, \, ME, \, PA \, // \, Chris \, Bank - MN, \, WI, \, IA, \, NH, \, ME, \, PA \, // \, Chris \, Bank - MN, \, WI, \, IA, \, NH, \, ME, \, PA \, // \, Chris \, Bank - MN, \, WI, \, IA, \, NH, \, ME, \, PA \, // \, Chris \, Bank - MN, \, WI, \, IA, \, NH, \, ME, \, PA \, // \, Chris \, Bank - MN, \, WI, \, IA, \, NH, \, ME, \, PA \, // \, Chris \, Bank - MN, \, WI, \, NH, \, ME, \, PA \, // \, Chris \, Bank - MN, \, WI, \, NH, \, ME, \, PA \, // \, Chris \, Bank - MN, \, WI, \, NH, \, ME, \, PA \, // \, Chris \, Bank - MN, \, WI, \, NH, \, ME, \, PA \, // \, Chris \, Bank - MN, \, WI, \, NH, \, ME, \, PA \, // \, Chris \, Chris$

Strat Nellos - AZ, NM, S. NV // Patrick Cerne - CO

INTERNATIONAL DISTRIBUTORS:

TO FIND OUR INTERNATIONAL PARTNERS VISIT: www.liquidforce.com/dealer-locator-int.html

PHOTOGRAPHY CREDITS:

JASON LEE (ACTION)

DOMINIQUE LABRECQUE (PRODUCT)

LIQUID FORCE RESERVES THE RIGHT TO IMPROVE / MODIFY / CHANGE ANY PRODUCT AT ANYTIME.

364 2nd Street, Suite #7 Encinitas, CA 92024 // Ph: 760.943.8364 Fx: 760.943.8972